The

GASTROLAB Endoscopic Image

JOURNAL

Nr 24 September 1, 2024

Ulcerative Colitis: Appendix Aperture Caecum



The GASTROLAB Endoscopy Image JOURNAL: A Pinnacle in Medical Imaging Excellence

Since its inception in early 2024, The GASTRO-LAB Endoscopy Image Journal stands as a pioneering publication in the realm of medical imaging. Released every Tuesday, this weekly magazine, accessible at www.vpress.ovh/journal.htm, offers an unparalleled exploration of various themes, showcasing high-quality images focusing on specific aspects of the digestive tract or diseases.

A Global Beacon of Endoscopic Excellence

With an ambitious vision, we aspire for The GASTROLAB Endoscopy Image JOURNAL to be recognized as the preeminent publication in its field worldwide. We invite collaboration from the esteemed medical community to contribute their exceptional endoscopic images, thereby fostering a collective effort to make this journal the most comprehensive of its kind globally.

We encourage individuals possessing noteworthy endoscopic images to submit them to glabinfo@gmail.com. Please include a brief caption, a clear indication of permission for publication on our site, and specify whether a copyright sign and your email address should accompany the images. This ensures potential commercial publishers can seek permission directly from contributors for any intended use.

Partner with Excellence: Science Photo Library

For those seeking to publish images featured in our journal, we recommend reaching out to Science Photo Library

https://www.sciencephoto.com/contributor/gas+h9b

the foremost provider of science images. Their expertise ensures proper dissemination and ethical usage of all images in this journal.

Support Our Mission

If you wish to support The GASTROLAB Endoscopy Image Journal through advertisements or other means, kindly contact us at glabinfo@gmail.com. Your support not only facilitates the continuation of this vital resource but also contributes to the success of budding endoscopists worldwide.

A Noble Purpose

Under the editorial leadership of Hans Björknäs, our Editor-in-Chief, The GASTROLAB Endoscopy Image Journal seeks to be more than just a publication; it aims to be a catalyst for success. If this magazine aids even one young, aspiring endoscopist in their career journey, we consider our mission accomplished.

Join us in shaping the future of endoscopy imaging – together, let's create a benchmark of excellence in medical journalism.

Sincerely,

Hans Bjorknas

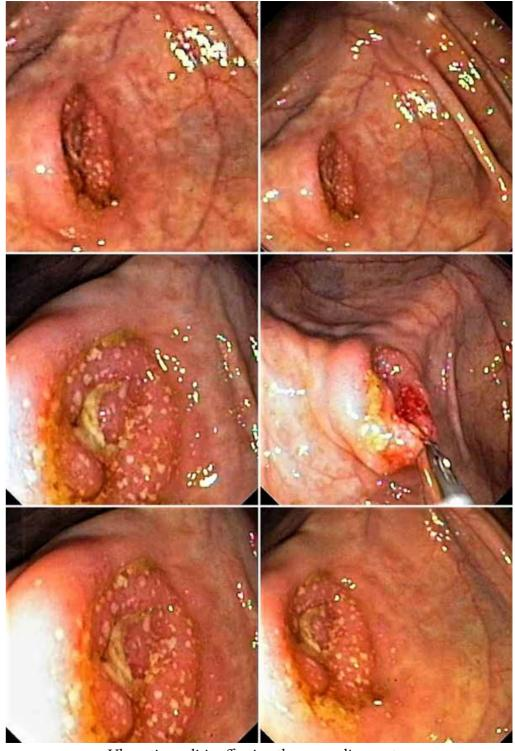
Editor-in-Chief, The GASTROLAB Endoscopy Image Journal

Koulukatu 37 B 7 65100 Vaasa FINLAND Phone: +358-40-5462455 Email: glabinfo@gmail.com Web: www.vpress.ovh/journal.htm

www.gastrolab.net

The GASTROLAB JOURNAL



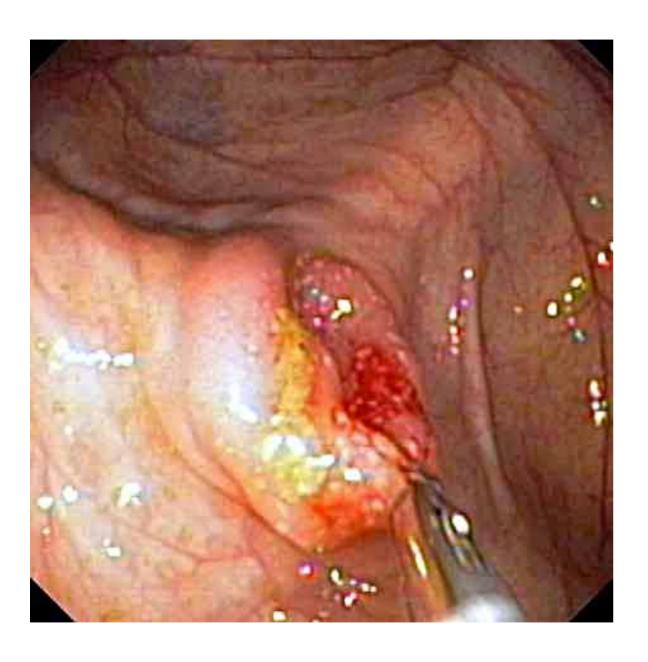


Ulcerative colitis affecting the appendix aperture

4 The GASTROLAB JOURNAL

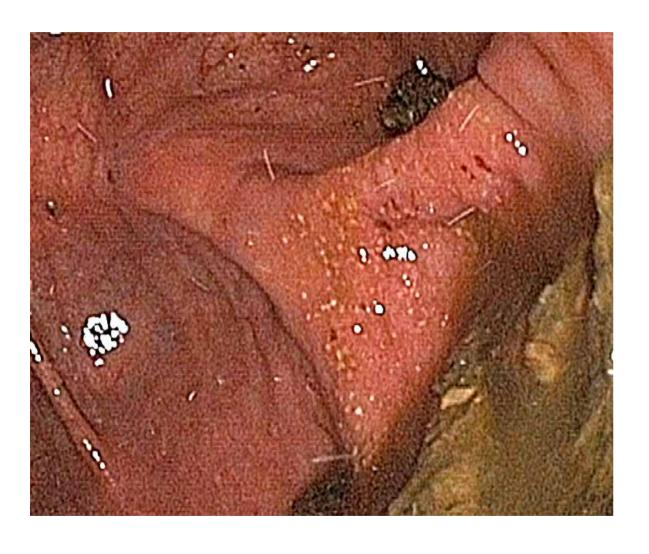


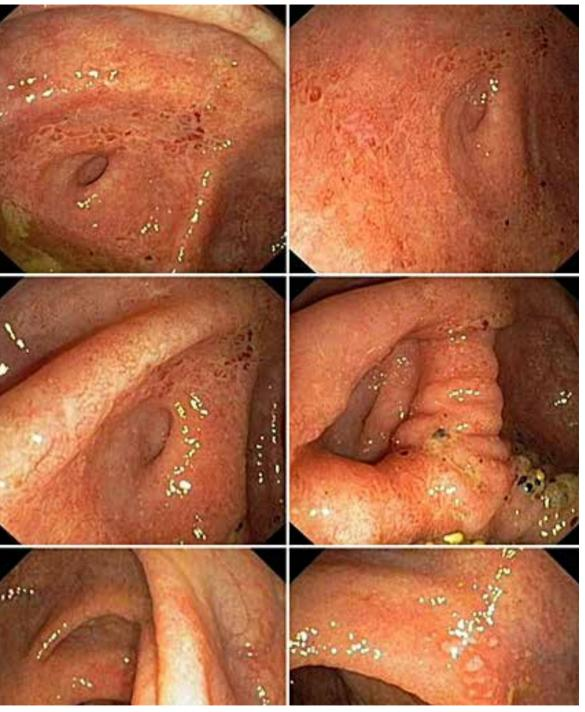






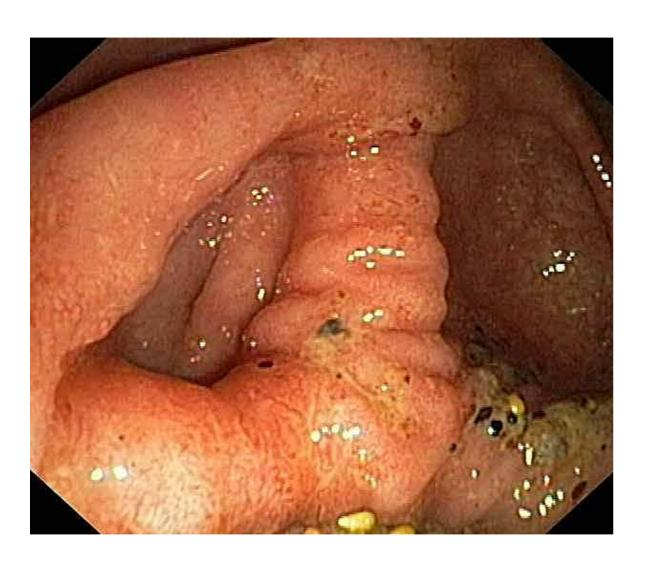
8 The GASTROLAB JOURNAL





Ulcerative colitis affecting caecum

10 The GASTROLAB JOURNAL





12 The GASTROLAB JOURNAL



